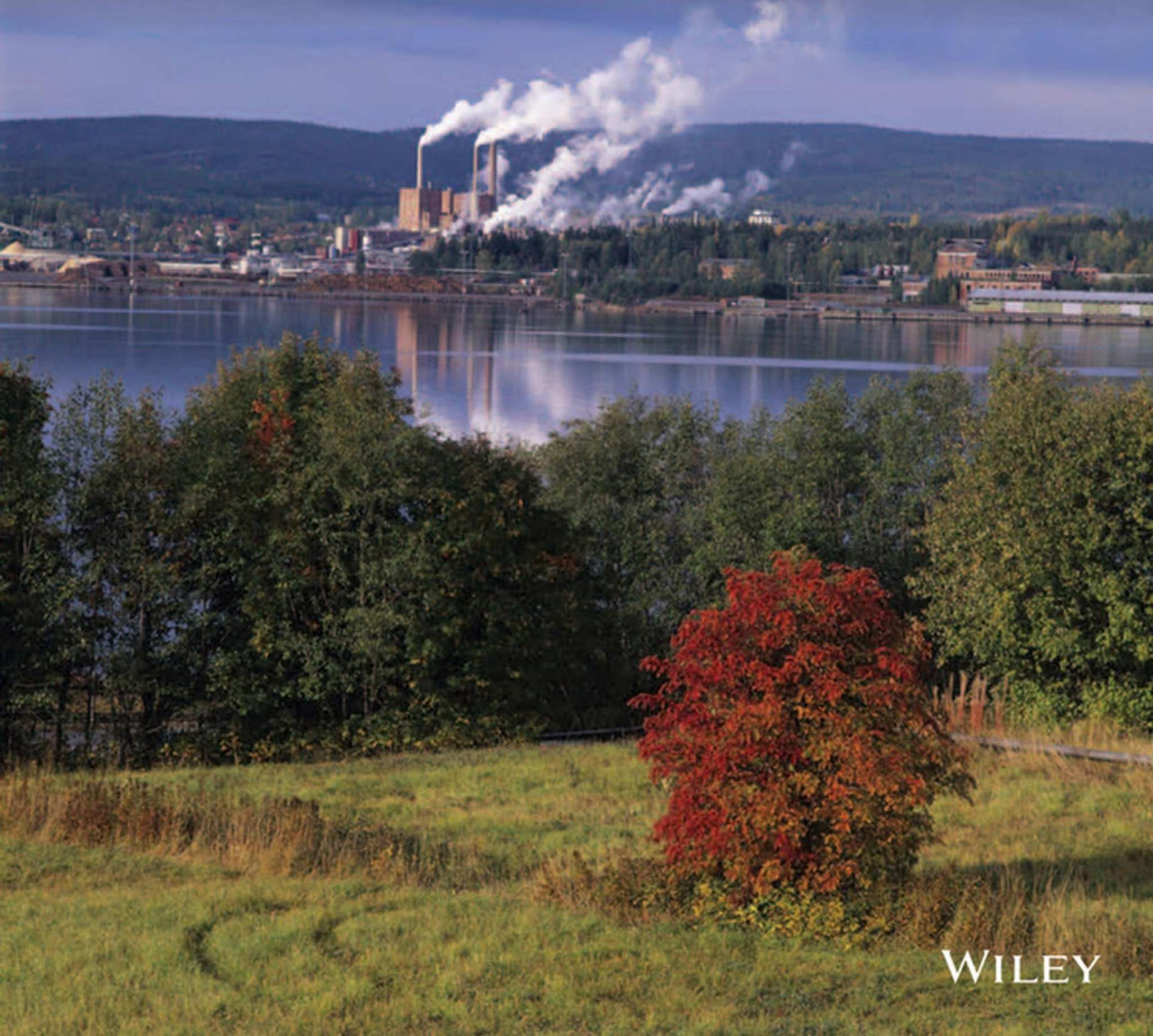
FOURTH EDITION

Essentials of ECOLOGY

Michael Begon

Robert W. Howarth

Colin R. Townsend



Essentials of Ecology

Essentials of Ecology



MICHAEL BEGON

Department of Evolution, Ecology and Behaviour, The University of Liverpool, Liverpool, UK

ROBERT W. HOWARTH

Department of Ecology & Evolutionary Biology, Cornell University, Ithaca, New York, USA

COLIN R. TOWNSEND

Department of Zoology, University of Otago, Dunedin, New Zealand

WILEY

VICE PRESIDENT AND EXECUTIVE PUBLISHER:	Kaye Pace
ACQUISITIONS EDITOR:	Bonnie Roth
Assistant Editor:	Elizabeth Baird
MARKETING MANAGER:	Clay Stone
Photo Editor:	MaryAnn Price
Designer:	Kenji Ngieng

This book was typeset in 10/13 Sabon by MPS Limited and printed and bound by Courier Kendallville. The cover was printed by Courier Kendallville.

This book is printed on acid free paper. ⊚

Founded in 1807, John Wiley & Sons, Inc. has been a valued source of knowledge and understanding for more than 200 years, helping people around the world meet their needs and fulfill their aspirations. Our company is built on a foundation of principles that include responsibility to the communities we serve and where we live and work. In 2008, we launched a Corporate Citizenship Initiative, a global effort to address the environmental, social, economic, and ethical challenges we face in our business. Among the issues we are addressing are carbon impact, paper specifications and procurement, ethical conduct within our business and among our vendors, and community and charitable support. For more information, please visit our website: www.wiley.com/go/citizenship.

Copyright © 2014, 2012 John Wiley & Sons, Inc. All rights reserved. No part of this publication may be reproduced, stored in a retrieval system or transmitted in any form or by any means, electronic, mechanical, photocopying, recording, scanning or otherwise, except as permitted under Sections 107 or 108 of the 1976 United States Copyright Act, without either the prior written permission of the Publisher, or authorization through payment of the appropriate per-copy fee to the Copyright Clearance Center, Inc. 222 Rosewood Drive, Danvers, MA 01923, website www.copyright.com. Requests to the Publisher for permission should be addressed to the Permissions Department, John Wiley & Sons, Inc., 111 River Street, Hoboken, NJ 07030-5774, (201)748-6011, fax (201)748-6008, website http://www.wiley.com/go/permissions.

Evaluation copies are provided to qualified academics and professionals for review purposes only, for use in their courses during the next academic year. These copies are licensed and may not be sold or transferred to a third party. Upon completion of the review period, please return the evaluation copy to Wiley. Return instructions and a free of charge return mailing label are available at www.wiley.com/go/ returnlabel. If you have chosen to adopt this textbook for use in your course, please accept this book as your complimentary desk copy. Outside of the United States, please contact your local sales representative.

ISBN 978-0-470-90913-3

Printed in the United States of America

 $10\ 9\ 8\ 7\ 6\ 5\ 4\ 3\ 2\ 1$

Short Contents

Contents vi Preface xi Acknowledgments xiii

Part 1 Introduction 1

Chapter 1 Ecology and how to do it 3

Chapter 8 Molecular and evolutionary ecology 216

Part 4

Communities and Ecosystems 243

Chapter 9 From populations to communities 245

Chapter 10 Patterns in species

Chapter 2 Ecology's evolutionary backdrop 28

richness 282

Chapter 11 The flux of energy and matter through ecosystems **309**

Part 2

Conditions and Resources 55

- Chapter 3 Physical conditions and the availability of resources 57
- Chapter 4 Climate and the world's biomes 91

Part 3

Individuals and Populations 121

Chapter 5 Birth, death, and movement 123

Part 5
Applied Issues in Ecology 341
Chapter 12 Global biogeochemical cycles and their alteration by humans 343
Chapter 13 Conservation ecology 370
Chapter 14 The ecology of human population growth, disease,

and food supply 406

References R-1

- Chapter 6 Interspecific competition 154
- Chapter 7 Predation, grazing, and disease 185

Index I-1

Glossary G-1

(available online only: www.wiley.com/ college/begon)

Contents

Preface xi Acknowledgments xiii

Part 1 Introduction 1

Ecology and how to do it 3 Chapter 1

- 1.1 What is ecology? 4
- 1.2 Scales, diversity of approaches, and rigor 7

What do we mean by a 'species'? 39 Allopatric speciation 40 Sympatric speciation? 44

- 2.4 The effects of climatic change on the evolution and distribution of species 46
- 2.5 Continental drift, parallel and convergent evolution 49
- Conclusion 52 2.6

Summary 52

Questions of scale 7

The diversity of ecological evidence 10 Statistics and scientific rigor 12

Ecology in practice 15 1.3

> Successions on old fields in Minnesota: a study in time and space 15 Hubbard Brook: a long-term commitment to study at the ecosystem scale 18 Canada's Experimental Lakes Area: decades of exploring the consequences of human

activities on lakes 20

An introduction of an exotic fish species to New Zealand: investigation on multiple biotic scales 21

Why Asian vultures were heading for extinction: The value of a modeling study 24

Summary 26

Review Questions 53

Part 2 Conditions and Resources 55

- Chapter 3 Physical conditions and the availability of resources 57
- 3.1 Environmental conditions 58 What do we mean by 'harsh,' 'benign,' and 'extreme'? 58 Effects of conditions 59 Conditions as stimuli 61 The effects of conditions on interactions between organisms 63 Responses by sedentary organisms 64 Animal responses to environmental temperature 64 Microorganisms in extreme environments 68

Review questions 27

Ecology's evolutionary Chapter 2 backdrop 28

- 2.1 Evolution by natural selection 29
- 2.2 Evolution within species 32 Geographical variation within species 32 Variation within a species with man-made selection pressures 37 Evolution and coevolution 39
- 2.3 The ecology of speciation 39

- Resources for photosynthetic 3.2 organisms 68 Solar radiation 69 Water 72 Nutrients 75 Carbon dioxide 75
- 3.3 Heterotrophs and their resources 80 Nutritional needs and provisions 80 Defense 83
- 3.4 Effects of intraspecific competition for resources 86

- 3.5 Conditions, resources, and the ecological niche 88 Summary 89 **Review questions** 89
- Chapter 4 Climate and the world's biomes 91
- 4.1 The world's climate 92 Redistribution of heat through atmospheric movement 93 Ocean currents and the redistribution of heat 95
- 4.2 Terrestrial biomes 95

- 5.1 Populations, individuals, births and deaths 124 What is an individual? 126 Counting individuals, births, and deaths 126 5.2 Life cycles 128
- Life cycles and reproduction 128 Annual life cycles 129 Longer life cycles 130
- 5.3 Monitoring birth and death: life tables and fecundity schedules 133 Cohort life tables 134 Life tables for populations with overlapping generations 137

Biomes and convergent evolution 99 Tropical rain forest 99 Savanna 104 Temperate grasslands 105 Desert 105 Temperate forest 106 Boreal forest (taiga) 106 Tundra 107 The future distribution of terrestrial biomes 108

4.3 Aquatic ecosystems on the continents 108

Streams and rivers 108

Lakes and ponds 112 Wetlands 113

Ocean biomes 113 4.4 The deep ocean 114 A classification of survivorship curves 138

- Dispersal and migration 138 5.4 Dispersal determining abundance 140 The role of migration 142
- 5.5 The impact of intraspecific competition on populations 142 Patterns of population growth 143
- 5.6 Life history patterns 147 Summary 152 **Review Questions** 152

Interspecific competition 154 Chapter 6

Ecological effects of interspecific 6.1 competition 155 Competition amongst phytoplankton for phosphorus 155 Coexistence and exclusion of competing

Subtropical gyres 115 Coastal upwelling systems 116 Broad continental shelves 117 Nearshore coastal marine ecosystems 117 Summary 119 **Review questions** 120

Part 3 Individuals and Populations 121

Chapter 5 Birth, death, and movement 123

salmonid fishes 156 Some general observations 157 Coexistence of competing diatoms 158 Coexistence of competing birds 159 Competition between unrelated species 159 The competitive exclusion principle 160 Environmental heterogeneity 165 Evolutionary effects of interspecific competition 169 Character displacement and ecological release in the Indian mongoose 169 Character displacement in Canadian sticklebacks 170

6.2

Evolution in action: selection on microorganisms 170

6.3 Interspecific competition and community structure 172

> Limiting resources and the regulation of diversity in phytoplankton communities 172

Niche complementarity amongst anemone fish in Papua New Guinea 172

Species separated in space or in time 174

Spatial separation in trees and tree-root fungi 175

Temporal separation in mantids and tundra plants 175

Chapter 8 Molecular and evolutionary ecology 216

- 8.1 Molecular ecology: differentiation within and between species 217 Differentiation within species: albatrosses 221 Differentiation between species: the red wolf—species or hybrid? 223 8.2 Coevolutionary arms races 226 Coevolution 226 Insect-plant arms races 226 Coevolution of parasites and their hosts 229
- How significant is interspecific competition 6.4 in practice? 176

The prevalence of current competition 177 Competition or mere chance? 180

Summary 183

Review questions 184

- Predation, grazing, and Chapter 7 disease 185
- 7.1 What do we mean by predation? 186
- 7.2 Prey fitness and abundance 187
- 7.3 The subtleties of predation 189 Interactions with other factors 190 Compensation and defense by individual prey 191 From individual prey to prey populations 192

Mutualistic interactions 232 Mutualistic protectors 232 Farming crops or livestock 233 The dispersal of seeds and pollen 235 Mutualistic gut inhabitants 236 Mycorrhizas 236 Fixation of atmospheric nitrogen in mutualistic plants 237 Summary 240 **Review questions** 240

8.3

Part 4 Communities and Ecosystems 243

From populations to Chapter 9 communities 245

- Predator behavior: foraging and 7.4 transmission 195 Foraging behavior 197
- Population dynamics of predation 7.5 199 Underlying dynamics of predator-prey interactions: a tendency to cycle 199 Predator-prey cycles in practice 203 Disease dynamics and cycles 204 Crowding 207 Predators and prey in patches 209 7.6 Predation and community structure **211** Summary 214

Review questions 215

9.1 Multiple determinants of the dynamics of populations 246 Fluctuation or stability? 247 Determination and regulation of abundance 248 Using k-value analysis 250

- 9.2 Dispersal, patches, and metapopulation dynamics 255
- 9.3 Temporal patterns in community composition 259 Founder-controlled and dominance-controlled communities 259 Community succession 262 9.4 Food webs 269

Indirect and direct effects 269 Population and community stability and food web structure 274 Summary 280 Review questions 281

- Chapter 10 Patterns in species richness 282
- 10.1 Quantifying species richness and diversity 283
- **10.2** Spatially varying factors influencing species richness **285**

- 11.7 The flux of matter through ecosystems 332
- 11.8 Nutrient budgets and cycling at the ecosystem scale 334
 Summary 338
 Review questions 339
- Part 5 Applied Issues in Ecology 341 Chapter 12 Global biogeochemical cycles and their alteration by humans 343
- 12.1 What is biogeochemistry? 344
- 12.2 The global carbon dioxide cycle 345

Productivity and resource richness 286 Energy 288 Predation intensity 292 Spatial heterogeneity 294 Environmental harshness 295 Temporally varying factors influencing 10.3 species richness 296 Climatic variation and its absence 296 Disturbance 296 Environmental age: evolutionary time 297 Habitat area and remoteness: Island 10.4 biogeography 298 10.5 Gradients of species richness 303 Latitudinal gradients 303

> Gradients with altitude and depth **304** Gradients during community succession **306**

Summary 307

Understanding the carbon dioxide sinks 349

Effects of ocean acidification **351** Will the terrestrial carbon dioxide sink change in the future? **351** Can we reduce carbon dioxide emissions? **354**

12.3 The global methane cycle 354
The natural sources of methane 356
Anthropogenic sources of methane 357
Methane and the global climate system 357
How do we reduce methane emissions? 360

12.4 The nitrogen cycle at global and regional scales 361
 Human acceleration of the nitrogen cycle 362

The ecological and human-health costs of nitrogen 364 Regional variation in nitrogen pollution 365 How can we reduce nitrogen pollution? 367 Summary 368 Review questions 368

Review questions 308

Chapter 11 The flux of energy and matter through ecosystems 309

- 11.1 The role of energy in ecology 310
- 11.2 Geographic patterns in primary productivity 311
- 11.3 Factors limiting terrestrial primary productivity 312
- **11.4** Factors limiting aquatic primary productivity **318**
- 11.5 The fate of primary productivity: grazing 325
- 11.6 The process of decomposition 330

Chapter 13 Conservation ecology 370

- 13.1 The need for conservation 371
- 13.2 Small populations 375

The classification of risk **375** Demographic risks associated with small populations **375** Genetic problems in small populations 376 Habitat reduction 378
13.3 Threats to biodiversity 378 Overexploitation 378 Habitat disruption 379
Global environmental change 382 Introduced and invasive species 383 Infectious disease 386 Combinations of risks and extinction vortices 386 Chains of extinctions? 386
13.4 Conservation in practice 389

Two future inevitabilities **411** A global carrying capacity? **414** Ecology and human health **414** 14.3 Loss of the ozone layer **414** Extreme events **415** Changing global patterns of infection **416** Emerging infectious diseases **418** Synthetic fertilizer and the intensification 14.4 of agriculture **418** 14.5 Monocultures, pests, and pesticides in agriculture 421 Chemical approaches to pest control **422**

Protected areas 393 Selecting conservation areas 397 Collections of areas 400 13.5 Ecosystem services 401 Summary 404

Population viability analysis **390**

Review questions 404

Biological control 426

- 14.6 Global land use and other constraints on continued intensification of agriculture 428
- 14.7 Food from fisheries and aquaculture 434
 Summary 439
 Review questions 440

Chapter 14 The ecology of human population growth, disease, and food supply 406

- 14.1 Human use of ecological resources 407
- 14.2 The human population problem 408Population growth up to the present 408Predicting the future 410

References R-1 Index I-1

Glossary G-1

(available online only: www.wiley.com/ college/begon)

Preface

By writing this book we hope to share with you some of our wonder at the complexity of nature, but we must all also be aware that there is a darker side: the fear that we are destroying our natural environments and the services they provide. All of us need to be ecologically literate so that we can take part in political debate and contribute to solving the ecological problems that we carry with us in this new millennium. We hope our book will contribute to this objective.

The genesis of this book can be found in the more comprehensive treatment of ecology in our big book Ecology: from Individuals to Ecosystems (Begon, Townsend & Harper, 4th edn, 2006). This is used as an advanced university text around the world, but many of our colleagues have called for a more succinct treatment of the essence of the subject. Thus, we were spurred into action to produce a distinctively different book, written with clear objectives for a different audience—those taking a semester-long beginners course in the essentials of ecology. We hope that at least some readers will be excited enough to go on to sample the big book and the rich literature of ecology that it can lead into. In this fourth edition of Essentials of Ecology we have continued to make the text, including mathematical topics, accessible while updating the material and expanding our coverage of ecosystem science and biogeochemistry. The fourth edition extensively covers both terrestrial and aquatic ecology, and we have strived to demonstrate how ecological principles apply equally to both types of environments. While we have expanded coverage on some topic areas in the fourth edition, we worked hard to not expand the size of the book. We want this text to be a readily accessible read. Ecology is a vibrant subject and this is reflected by our inclusion of literally hundreds of new studies. Some readers will be engaged most by the fundamental principles of how ecological systems work. Others will be impatient to focus on the ecological problems caused by human activities. We place heavy emphasis on both fundamental and applied aspects of ecology: there is no clear boundary between the two. However, we have chosen to deal first in a systematic way with the fundamental side of the subject, and we have done this for a particular reason. An understanding of the scope of the problems facing us (the unsustainable use of ecological resources, pollution, extinctions and the erosion of natural biodiversity) and the means to

counter and solve these problems depend absolutely on a proper grasp of ecological fundamentals.

The book is divided into five sections. In the introduction we deal with two foundations for the subject that are often neglected in texts. Chapter 1 aims to show not only what ecology is but also how ecologists do it—how ecological understanding is achieved, what we understand (and, just as important, what we do not yet understand) and how our understanding helps us predict and manage. We then introduce 'Ecology's evolutionary backdrop' and show that ecologists need a full understanding of the evolutionary biologist's discipline in order to make sense of patterns and processes in nature (Chapter 2). What makes an environment habitable for particular species is that they can tolerate the physicochemical conditions there and find in it their essential resources. In the second section we deal with conditions and resources, both as they influence individual species (Chapter 3) and in terms of their consequences for the composition and distribution of multispecies communities and ecosystems, for example in deserts, rain forests, rivers, lakes and oceans (Chapter 4). The third section (Chapters 5-8) deals systematically with the ecology of individual organisms and populations, with chapters on 'birth, death and movement' (Chapter 5), 'interspecific competition' (Chapter 6), and 'predation, grazing, and disease' (Chapter 7). This section also includes a chapter on 'Molecular and evolutionary ecology', added originally in the third edition and responding to the feelings of some readers that, although evolutionary ideas pervade the book, there was still not sufficient evolution for a book at this level.

In the fourth section (Chapters 9–11), we move up the hierarchical scale of ecology to consider communities consisting of many populations, and ecosystems, where we focus on the fluxes of energy and matter between and within systems.

Finally, armed with knowledge and understanding of the fundamentals, the book turns to the application of ecological science to some of the major environmental challenges of our time. Our goal in these final chapters is not to provide encyclopedic coverage to these environmental problems, but rather to illustrate how ecology contributes to understanding the problems, and can potentially help with their solution. In Chapter 12, we focus on global biogeochemical cycles, such as the global carbon dioxide cycle and how this has been dramatically changed by burning fossil fuels and other human activities. In 'conservation ecology' (Chapter 13), we develop an armory of approaches that may help us to save endangered species from extinction and conserve some of the biodiversity of nature for our descendants. The final chapter, 'the ecology of human population growth, disease, and food supply,' takes an ecological approach to examining the issues of the population problem, of human health, and of the sustainability of agriculture and fisheries.

A number of pedagogical features have been included to help you.

- You will also find three categories of boxed text:
 - 'Historical landmarks' boxes emphasize some landmarks in the development of ecology.
 - 'Quantitative aspects' boxes set aside mathematical and quantitative aspects of ecology so they do not unduly interfere with the flow of the text and so you can consider them at leisure.
 - 'ECOncerns' boxes highlight some of the applied problems in ecology, particularly those where there is a social or political dimension (as there often is). In these, you will be challenged to consider some ethical questions related to the knowledge you are gaining.

An important further feature of the book is the

- Each chapter begins with a set of key concepts that you should understand before proceeding to the next chapter.
- Marginal headings provide signposts of where you are on your journey through each chapter—these will also be useful revision aids.
- Each chapter concludes with a summary and a set of review questions, some of which are designated challenge questions.

companion web site, accessed through Wiley at www .wiley.com/college/begon. This provides an easy-to-use range of resources to aid study and enhance the content of the book. Features include self-assessment multiple choice questions for each chapter in the book, an interactive tutorial to help students to understand the use of mathematical modeling in ecology, and high-quality images of the figures in the book that teachers can use in preparing their lectures or lessons, as well as access to a Glossary of terms for use with this book and for ecology generally.

Acknowledgments

It is a pleasure to record our gratitude to the people who helped with the planning and writing of this book. Going back to the first edition, we thank Bob Campbell and Simon Rallison for getting the original enterprise off the ground and Nancy Whilton and Irene Herlihy for ably managing the project; and for the second edition, Nathan Brown (Blackwell, US) and Rosie Hayden (Blackwell, UK) for making it so easy for us to take this book from manuscript into print. For the third edition, we especially thank Nancy Whilton and Elizabeth Frank in Boston for persuading us to pick up our pens again (not literally) and Rosie Hayden, again, and Jane Andrew and Ward Cooper for seeing us through production. For this fourth edition, we thank Rachel Falk (Wiley, USA) for getting the ball rolling and for bringing in one of us (RWH) as a new author, Elisa Adams for her superb assistance with text editing, Chloe Moffett, Elizabeth Baird, MaryAnn Price and Lisa Torri (Precision Graphics) for their excellent overseeing of the final production, and the entire Wiley team for their dedicated efforts and cheerful "cando" attitude. We note with sadness the passing in 2009 of our long-time mentor and collaborator John Harper, author on the first three editions of this book. We owe him a special debt of gratitude that extends far beyond the past co-authorship of this book into all aspects of our lives as ecologists. He is sorely missed.

strong, and we gratefully acknowledge his tremendous contribution to the series.

We are also grateful to the following colleagues who provided insightful reviews of early drafts of one or more chapters in this or earlier editions, or who gave us important advice and leads: William Ambrose (Bates College), Vickie Backus (Middlebury College), James Cahill (University of Alberta), Liane Cochrane-Stafira (Saint Xavier University), Mark Davis (Macalester College), Tim Crews (The Land Institute), Kevin Dixon (Arizona State University, West), Stephen Ellner (Cornell University), Alex Flecker (Cornell University), Bruce Grant (Widener University), Christy Goodale (Cornell University), Don Hall (Michigan State University), Jenny Hodgson, Greg Hurst (both University of Liverpool), William Kirk (Keele University, UK), Hans deKroon (University of Nijmegen), Zen Lewis (University of Liverpool), Sara Lindsay (Scripps Institute of Oceanography), James Maki (Marquette University), George Middendorf (Howard University), Paul Mitchell (Staffordshire University, UK), Tim Mousseau (University of South Carolina), Katie O'Reilly (University of Portland), Clayton Penniman (Central Connecticut State University), Tom Price (Univeristy of Liverpool), Jed Sparks (Cornell University), Catherine Toft (UC Davis), David Tonkyn (Clemson University), Saran Twombly (University of Rhode Island), Jake Weltzin (University of Tennessee at Knoxville), and Alan Wilmot (University of Derby, UK).

Colin Townsend, the lead author on the first three editions of *Essentials of Ecology*, has stepped from the treadmill of revisions and let us take the lead on this fourth edition. His imprint on the book remains

Last, and perhaps most, we are glad to thank our wives and families for continuing to support us, listen to us, and ignore us, precisely as required—thanks to Linda, and to Roxanne and Marina.

> Michael Begon, Liverpool, UK and Robert Howarth, Ithaca, NY USA

- Ecology and how to do it 3 1





Introduction



© ElementalImaging/iStockphoto





Ecology and how to do it

CHAPTER CONTENTS

- 1.1 What is ecology?
- 1.2 Scales, diversity of approaches, and rigor

KEY CONCEPTS

After reading this chapter you will be able to:

- 1.3 Ecology in practice
- explain how ecologists seek to describe and understand, and on the basis of their understanding, to predict, manage, mitigate, and control
- describe the variety of spatial and temporal scales on which ecological phenomena occur
- describe how ecologists use observations, field and laboratory experiments, and mathematical models to collect scientific evidence

cology today is a subject about which almost everyone has heard and most people consider to be important—even when they are unsure about the exact meaning of the term. There can be no doubt that it is important, but this makes it all the more critical that we understand what ecology is and how to do it.

1.1 WHAT IS ECOLOGY?

are good at preparing you for an examination, they are

We could answer the question 'What is ecology?' by

examining various definitions that have been proposed and choosing one as the best (Box 1.1). But while

the earliest ecologists

definitions have conciseness and precision, and they

not so good at capturing the flavor and excitement of ecology. There is a lot to be gained by replacing that single question about a definition with a series of more provocative ones: 'What do ecologists *do*?' 'What are ecologists *interested* in?' and 'Where did ecology emerge from in the first place?'

1.1 Historical Landmarks

Definitions of ecology

Ecology (originally in German, *Öekologie*) was first defined in 1866 by Ernst Haeckel, an enthusiastic and influential disciple of Charles Darwin. To him, ecology was 'the comprehensive science of the relationship of the organism to the environment.' The spirit of this definition is very clear in an early discussion of biological subdisciplines by Burdon-Sanderson (1893), in which ecology is 'the science which concerns itself with the external relations of plants and animals to each other and to the past and present conditions of their existence,' to be contrasted with physiology (internal relations) and morphology (structure).

In the years after Haeckel, plant ecology and animal ecology drifted apart. Influential works defined ecology as 'those relations of *plants*, with their surroundings and with one another, which depend directly upon differences of habitat among plants' (Tansley, 1904), or as the science 'chiefly concerned with what may be called the sociology and economics of animals, rather than with the structural and other adaptations possessed by them' (Elton, 1927). The plant ecologists and animal ecologist, though, have long since agreed that they belong together, and more recent definitions of ecology include all organisms, including bacteria, archaea, algae, and fungi in addition to plants and animals. Most modern definitions stress the relationships between and among organisms. For example, two textbooks from the 1970s defined ecology as 'the study of the natural environment, particularly the interrelationships between organisms and their surroundings' (Ricklefs, 1973) and as 'the scientific study of the *interactions* that determine the distribution and abundance of organisms' (Krebs, 1972). Ecology certainly includes the investigation of organisms and their interactions, but to many ecologists, definitions that focus only on these interactions and on the distribution and abundance of organisms are too narrow. Ecologists also examine the interaction between life and the physical environment, for instance studying how organisms affect material fluxes in nature. The sequestration of carbon dioxide by a forest would be one example of this. Beginning in the mid-20th century, the American ecologist E. P. Odum (1953) pushed for a broader definition of ecology: the study of the structure and function of nature, which includes the living world.' Many have thought this definition overly broad, as geologists and meteorologists also study aspects of the structure and function of nature. In 1992, G. E. Likens stressed the need for the definition of ecology to include `the interactions between organisms and the transformation and flux of energy and matter.' We agree, and in this text define ecology as:

the scientific study of the distribution and abundance of organisms, the interactions that determine that distribution and abundance, and the relationships between organisms and the transformation and flux of energy and matter.

Ecology can lay claim to being the oldest science, as the most primitive humans must have been ecologists of sorts, driven by the need to understand where and when their food and their (nonhuman) enemies

preparation. There is nothing . . . more erroneous than this feeling.

On the other hand, the need for *applied* ecology to be based on its *pure* counterpart was clear in the introduction to Charles Elton's (1927) *Animal Ecology* (Figure 1.1):

were to be found. The earliest agriculturalists needed to be even more sophisticated, with knowledge of how to manage their domesticated sources of food. These early ecologists, then, were *applied* ecologists, seeking to understand the distribution, abundance, and productivity of organisms in order to apply that knowledge for their own benefit. Applied ecologists today still have many of the same interests: how to optimize the rate at which food is collected from natural environments in a sustainable way; how domesticated plants and animals can best be managed so as to maximize rates of return; how food organisms can be protected from their own natural enemies; and how to control the populations of pathogens and parasites that live on us.

In the last century or so, however, since ecologists have been self-conscious enough to give them-

a pure and applied science

selves a name, ecology has consistently covered not only applied but also fundamental, 'pure' science. A.G. Tansley was one of the founding fathers of ecology. He was concerned especially to understand, for understanding's sake, the processes responsible for determining the structure and composition of different plant communities. When, in 1904, he wrote from Britain about 'The problems of ecology' he was particularly worried by a tendency for too much ecology to remain at the descriptive and unsystematic stage (such as accumulating descriptions of communities without knowing whether they were typical, temporary, or whatever), too rarely moving on to experimental or systematically planned, or what we might call a *scientific* analysis. Ecology is destined for a great future . . . The tropical entomologist or mycologist or weed-controller will only be fulfilling his functions properly if he is first and foremost an ecologist.

In the intervening years, the coexistence of these pure and applied threads has been maintained and built upon. Many applied sciences such as forestry, agronomy, and fisheries biology have contributed to the development of ecology and have seen their own



Tansley's worries were echoed in the United States by another of ecology's founders, F. E. Clements, who in 1905 in his *Research Methods in Ecology* complained:

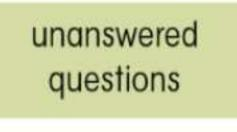
The bane of the recent development popularly known as ecology has been a widespread feeling that anyone can do ecological work, regardless of **FIGURE 1.1** One of the great founders of ecology: Charles Elton (1900–1991). *Animal Ecology* (1927) was his first book but *The Ecology of Invasions by Animals and Plants* (1958) was equally influential. (After Breznak, 1975.)

development enhanced by ecological ideas and approaches. All aspects of food and fiber gathering, production, and protection have been involved. The biological control of pests (the use of pests' natural enemies to control them) has a history going back at least to the ancient Chinese but has seen a resurgence of ecological interest since the shortcomings of chemical pesticides began to be widely apparent in the 1950s. The ecology of pollution has been a growing concern from around the same time and expanded further in the 1980s and 1990s from local to regional and global issues. The last few decades have also seen expansions in both public interest and ecological input into the conservation of endangered species and the biodiversity of whole areas, the control of disease in humans as well as many other species, and the potential consequences of profound human-caused changes to the global environment.

parasites and predators that attack it. This is a *proximate* explanation – an explanation in terms of what is going on 'here and now.' We can also ask how this bird came to have these properties that now govern its life. This question has to be answered by an explanation in evolutionary terms; the *ultimate* explanation of the present distribution and abundance of this bird lies in the ecological experiences of its ancestors (see Chapter 2).

In order to understand something, of course, we must first have a description of whatever it is we wish to understand. Ecologists must therefore *describe* before they explain. On the other hand, the most valuable descriptions are those carried out with a particular problem or 'need for understanding' in mind. Undirected description, carried out merely for its own sake, is often later found to have selected the wrong things and has little place in ecology—or any other science. Ecologists also often try to *predict*. For example, how will global warming affect the sequestration (storage) of carbon in natural ecosystems? Will warming reduce this storage, and therefore result in even more global warming since less carbon dioxide will be removed from the atmosphere? Often, ecologists are interested in what will happen to a population of organisms under a particular set of circumstances, and on the basis of these predictions to control, exploit or conserve the population. We try to minimize the effects of locust plagues by predicting when they are likely to occur and taking appropriate action. We try to exploit crops most effectively by predicting when conditions will be favorable to the crop and unfavorable to its enemies. We try to preserve rare species by predicting the conservation policy that will enable us to do so. Some prediction and control can be carried out without deep explanation or understanding: it is not difficult to predict that the destruction of a woodland will eliminate woodland birds. But what if the woodland is not destroyed, but rather fragmented into distinct parts with suburbs or agricultural fields between them? What effect may this have on the woodland birds? Insightful predictions, precise predictions, and predictions of what will happen in unusual circumstances can be made only when we can also explain and understand what is going on. This book is therefore about:

And yet, at the same time, many fundamental problems of ecology remain unanswered. To



what extent does competition for food determine which species can coexist in a habitat? What role does disease play in the dynamics of populations? Why are there more species in the tropics than at the poles? What is the relationship between soil productivity and plant community structure? Why are some species more vulnerable to extinction than others? Are wetlands net sources or sinks of greenhouse gas emission to the atmosphere? And so on. Of course, unanswered questions—if they are *focused* questions—are a symptom of the health, not the weakness, of any science. But ecology is not an easy science, and it has particular subtlety and complexity, in part because ecology is peculiarly confronted by 'uniqueness': millions of different species, countless billions of genetically distinct individuals, all living and interacting in a varied and ever-changing world. The beauty of ecology is that it challenges us to develop an understanding of very basic and apparent problems—in a way that recognizes the uniqueness and complexity of all aspects of nature – but seeks patterns and predictions within this complexity rather than being swamped by it. Let's come back to the quesunderstanding, tion of what ecologists do. First description, and foremost ecology is a science, and prediction, and control ecologists therefore try to explain and understand. Explanation can be either 'proximate' or 'ultimate,' and ecologists are interested in both. For example, the present distribution and abundance of a particular species of bird may be 'explained' in terms of the physical environment that the bird tolerates, the food that it eats, and the

- **1** How ecological understanding is achieved.
- **2** What we do understand, and what we do not.
- **3** How ecological understanding can help us predict, manage, mitigate, and control.

SCALES, DIVERSITY OF 1.2 APPROACHES, AND RIGOR

Ecology is a diverse discipline, and ecologists use a vast array or tools and approaches. Later in this chapter, we briefly give some examples of this diversity, but first we elaborate on three general points:

- ecological phenomena occur at a variety of scales;
- ecological evidence comes from a variety of different sources;
- ecology relies on truly scientific evidence.

Questions of scale

Ecology operates at a range of scales: time scales, spatial scales, and 'biological' scales. It is important to appreciate the breadth of these and how they relate to one another.

- **1** The properties observed at a particular level arise out of the functioning of parts at the level below. For example, how a tissue functions is the result of the functioning of the cells in that tissue, and how an ecosystem functions is the result of the functioning of the communities within it interacting with the physical environment.
- 2 In order to understand the mechanistic reasons that a particular property is observed at any level of biological organization, a scientist needs to look at the next lowest level of organization. To understand dysfunction in an individual organism, we must look at the functioning of the organs in that organism; and to understand the controls on birth rate in a population, we must look at reproduction in

Life is studied at a variety of hierarchical levels, with much of biology focused on levels from molecules,

the 'biological' scale

to organelles, cells, tissues, organs, and whole organisms. Ecologists study levels from individual organisms, to populations, communities, ecosystems, and the global biosphere (Figure 1.2).

- Populations are functioning groups of individual organisms of the same species in a defined location.
- Communities consist of all the species populations present in a defined location.
- Ecosystems include both the community of organisms and the physical environment in which they exist.
- The biosphere is the totality of all of life interacting with the physical environment at the scale of the entire planet.

individual organisms.

3 However, properties observed at a given level of organization may be predicted without fully understanding the functioning at lower levels. This third generality may seem to contradict the other two, but it does not. Consider an analogy from the physical sciences. As early as 1662, Boyle knew that when the pressure of a gas is doubled, its volume is halved, if temperature remains constant. This behavior of the gas as a whole is the result of the interactions of the gas molecules, yet Boyle's law provided valuable predictive power for centuries, long before the concept of the molecule was developed. Today, physical chemists can indeed explain gas behavior based on understanding of the behavior of individual molecules, but the explanation is complex, and not even taught to most undergraduate college students. Similarly, ecologists can predict patterns in ecosystems without understanding all of the details of the dynamics of constituent populations, and can

At the level of the organism, ecology deals primarily with how individuals are affected by their environment and with their physiological and behavioral responses to the environment. Population ecology stresses the trends and fluctuations in the number of individual of a particular species at a particular time and place, as determined by the interactions of birth and death rates and the interactions between the populations themselves (such as predators and prey). Community ecology focuses on questions such as what controls the diversity of species of in a given area. Ecosystem ecology strives to understand the functioning of entire lakes, forests, wetlands, or other portions of the Earth in terms of energy and material inputs and outputs. Across all scales of biological hierarchy—including these ecological ones three generalities emerge.

predict patterns in populations without understanding all of the details of the responses of individual organisms.

Within the living world, there is no arena too small nor one so large that it does not have an ecol-

a range of spatial scales

ogy. Even the popular press talk increasingly about the 'global ecosystem', and there is no question that several ecological problems can be examined only at this very large scale. These include the relationships between ocean currents and fisheries, or between climate patterns and the distribution of deserts and tropical rain forests, or between elevated carbon dioxide in the atmosphere (from burning fossil fuels) and global climate change.

At the opposite extreme, an individual cell may be the stage on which two populations of pathogens

8 Introduction Part 1

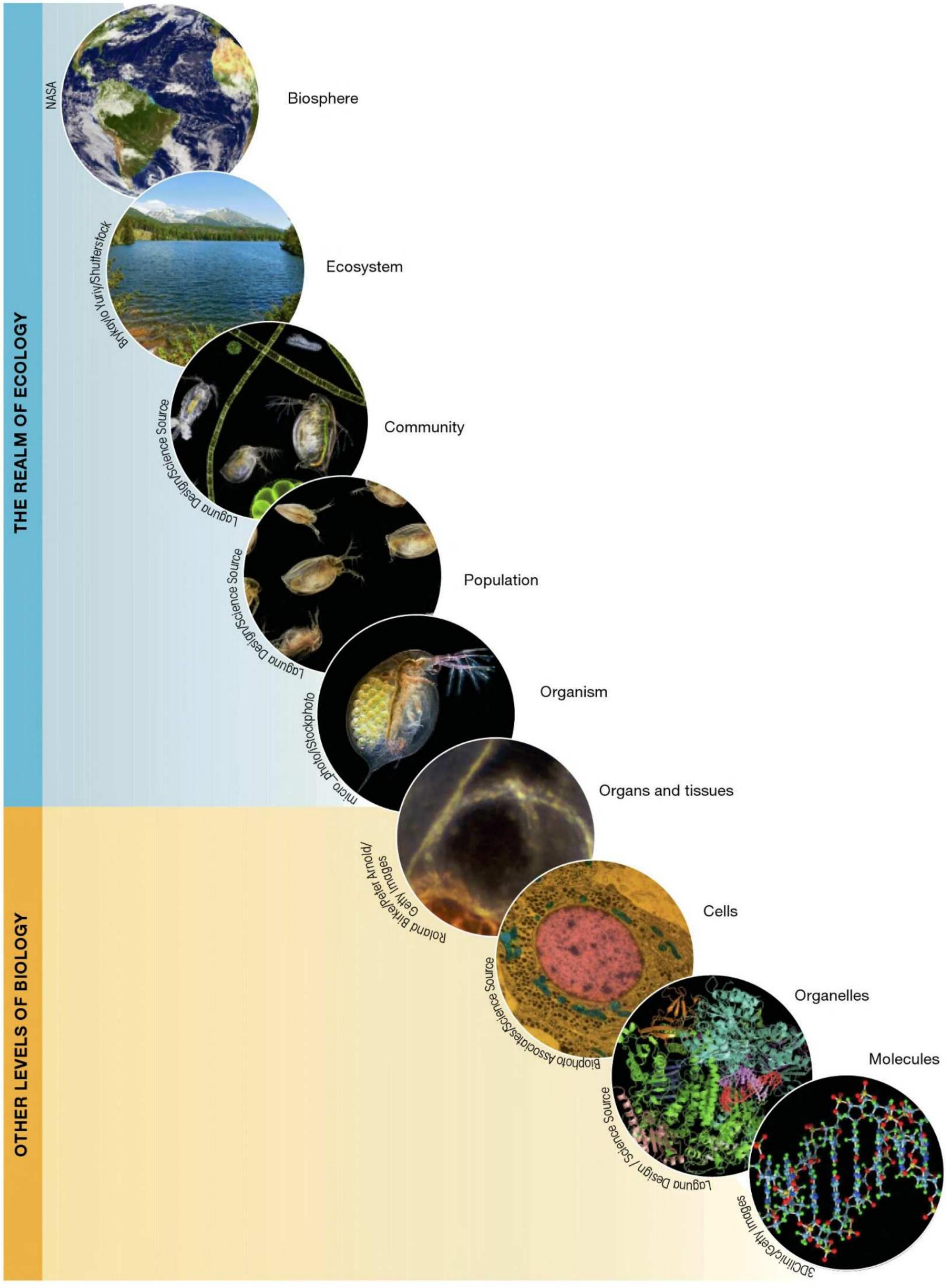
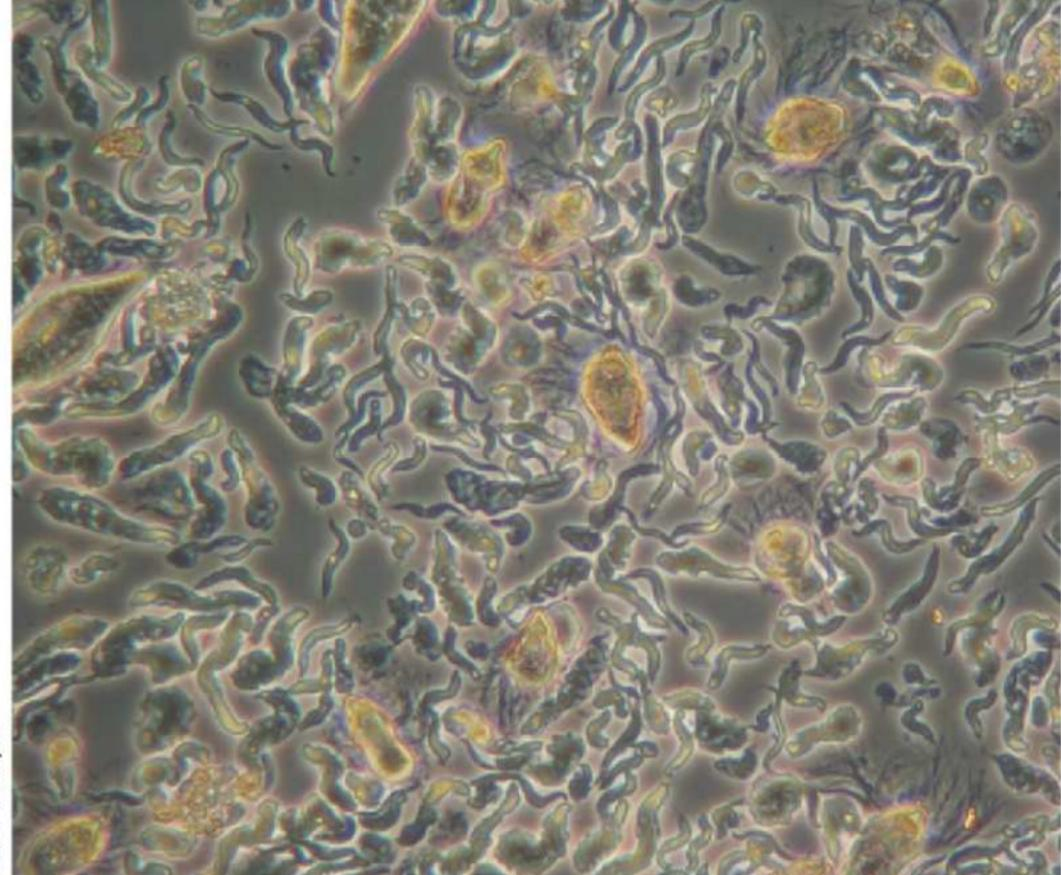


FIGURE 1.2 Ecology is studied at many hierarchical levels.



may be studied in butterflies over the course of days, or in the forest trees that are still (slowly) migrating into deglaciated areas following the last ice age.

The appropriate time scale for ecological investigation varies with the question to be answered.

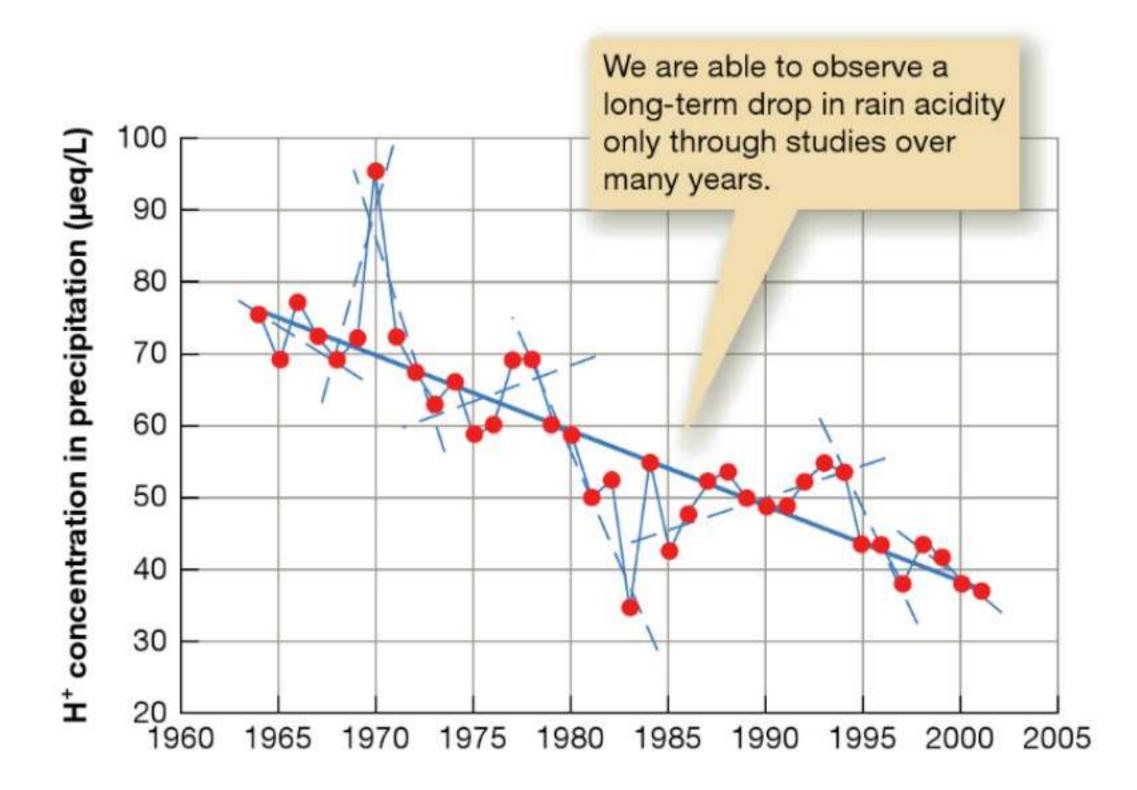
the need for longterm studies

However, many ecological studies end up being shorter than appropriate for the question, due to human frailties. Longer studies cost more and require greater dedication and stamina. The often short-term nature of funding, an impatient scientific community, and the requirement for concrete evidence of activity for career progression all put pressure on ecologists (and all scientists) to publish their work sooner rather than later. Why are long-term studies potentially of such value? The reduction over a few years in the numbers of a particular species of wild flower, or bird, or butterfly might be a cause for conservation concern—but one or more decades of study may be needed to be sure that the decline is more than just an expression of the random ups and downs of 'normal' population dynamics. One of the longest, continuously run ecological studies is at the Hubbard Brook Experiment Forest in the White Mountains of New Hampshire. Among other measures, Gene Liken and other scientists there have monitored the acidity of rain since the early 1960s. In the 1960s, the rain was quite acidic (low pH: high hydrogen ion concentrations), and this was in fact one of the earliest discoveries anywhere of the phenomenon of acid rain. The long-term trend, though, has been for precipitation to become less acidic over subsequent decades (Figure 1.4); but we can observe this only

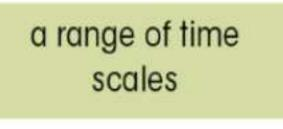
haru Moriya

FIGURE 1.3 The diverse community of a termite's gut. Termites can break down lignin and cellulose from wood because of their mutualistic relationships (see Chapter 8) with a diversity of microbes that live in their guts.

compete with one another for the resources that the cell provides. At a slightly larger spatial scale, a termite's gut is the habitat for bacteria, protozoans, and other species (Figure 1.3) – a community whose diversity is comparable to that of a tropical rain forest in terms of the richness of organisms living there, the variety of interactions in which they take part, and indeed the extent to which we remain ignorant about the species identity of many of the participants. Between these extremes, different ecologists, or the same ecologist at different times, may study the inhabitants of pools that form in small tree-holes, the temporary watering holes of the savannas, or the great lakes and oceans; others may examine the diversity of fleas on different species of birds, the diversity of birds in different sized patches of woodland, or the diversity of woodlands at different altitudes.



To some extent related to this range of spatial scales, and to the levels in the biological hierarchy,



ecologists also work on a variety of time scales. Ecological succession – the successive and continuous colonization of a site by certain species populations, accompanied by the local extinction of others – may be studied over a period from the deposition of a lump of sheep dung to its decomposition (a matter of weeks), from the abandonment of a patch of tropical rain forest cleared for slash-and-burn agriculture (years to decades), or from the development of a new forest on land wiped clean to bedrock by the retreat of a glacier in the arctic or high mountains (centuries). Migration

FIGURE 1.4 Hydrogen ion concentration in precipitation at the Hubbard Brook Experimental Forest over time. Note the long-term trend of decreasing concentration, indicating that the pH has been rising, and the rain has become less acidic over time. However, analysis of periods of only a few years in duration can show sharp increases or decreases in the hydrogen ion concentration, and are quite misleading with regard to the long-term trend (After Likens 2004).

because we have that long-term record. Observations over periods of even 5 to 10 years at a time would be very misleading.

This does not mean that all ecological studies need to last for 20 years – nor that every time an ecological study is extended the answer changes. But it does emphasize the great value to ecology of the small number of long-term investigations that have been carried out or are ongoing.

The diversity of ecological evidence

Ecological evidence comes from a variety of different sources and approaches. The principal tools are:

• Observations, often of changes in abundance or sys-

same sort of data from many different sites. Consider the question whether the amount of nitrogen

observations can test hypotheses

pollution deposited onto the landscape in rain, snow, dust, and gases affects the biodiversity of grassland communities (nitrogen is a major component of acid rain). The extent of this nitrogen pollution varies greatly over the landscape of Europe, so we can test the hypothesis that more nitrogen pollution lowers biodiversity by comparing diversity in different grasslands receiving different inputs of nitrogen pollution from the atmosphere (Figure 1.5). The diversity of forbs (broad-leaved herbs) is indeed lower when nitrogen pollution is greater, but the diversity of grasses increases with increasing nitrogen pollution. The scatter in the relationships is great, but the relationships are nonetheless significant. (We will discuss what we mean by "significant" later in this chapter.) The scatter is undoubtedly the result of other factors across the landscape - in addition to the nitrogen pollution – that might also affect diversity, such as types of soil, differences in precipitation and other climate variables, and other types of pollution and disturbance. Rather than relying on this comparative observational approach, we could conduct a manipulative field experiment to test the hypothesis that nitrogen pollution affects biodiversity. The result of one such experiment shows a very tight and pronounced effect of increasing nitrogen supply on biodiversity (expressed as species richness, the number of species) after just 4 years of nitrogen addition (Figures 1.6). This experiment has an advantage over the comparative observational study, in that other confounding variables - soil type, climate, disturbance history are held constant between treatments and hence eliminated, and this probably explains the tighter relationship between nitrogen and diversity. On the other hand, the experiment is conducted on just one type of soil, with one type of climate and disturbance history, and over a fairly limited period of time (4 years in this case), and so the result may not fully apply to other areas and to longer time scales. Both manipulative experiments and observations are critical to ecology, and ecologists gain confidence in their understanding of nature when the two approaches lead to similar conclusions. Why might nitrogen affect plant biodiversity? One hypothesis is that the effect is one of fertilization, with plants growing more as the nitrogen supply increases, and this leading to less diversity as species that grow particularly well come to dominate the community and shade out other plants. A creative experiment gave some

tem functioning over either time or space, and often involving comparisons across and between different areas or systems.

- *Experiments*, including both those in the lab and in the field.
- *Mathematical models* that capture some component of ecological interactions, function, and structure.

Ecologists often combine two or more of these approaches. For instance, they may use models or inferences from comparative observations across systems to inform experiments, or they may use experiments and observations to calibrate models.

Many ecological studies include careful observation and monitoring in the natural environment, for

observations and field experiments

instance, of the changing abundance of one or more species over time, or over space, or both. In this way, ecologists may establish patterns, for example, that red grouse (birds shot for 'sport') exhibit regular cycles in abundance peaking every 4 or 5 years. Documenting the pattern does not provide explanation for the cause of the cycle, but it is a start toward understanding. A next step might be to development one or more hypotheses to explain the pattern: for instance, perhaps the 4- to 5-year cycle is caused by a gradual accumulation of parasitic worms in the grouse populations over this period of time. A manipulative field experiment is one approach to test such a hypothesis, in this case by ridding the grouse of the parasites and monitoring whether the 4- to 5-year population cycle persists. Treating the grouse for their parasites strongly dampens the population cycle, giving strong support to this hypothesis (Hudson, Dobson, & Newborn, 1998).

We can also use comparative field observations to test hypotheses. That is, we explicitly compare the

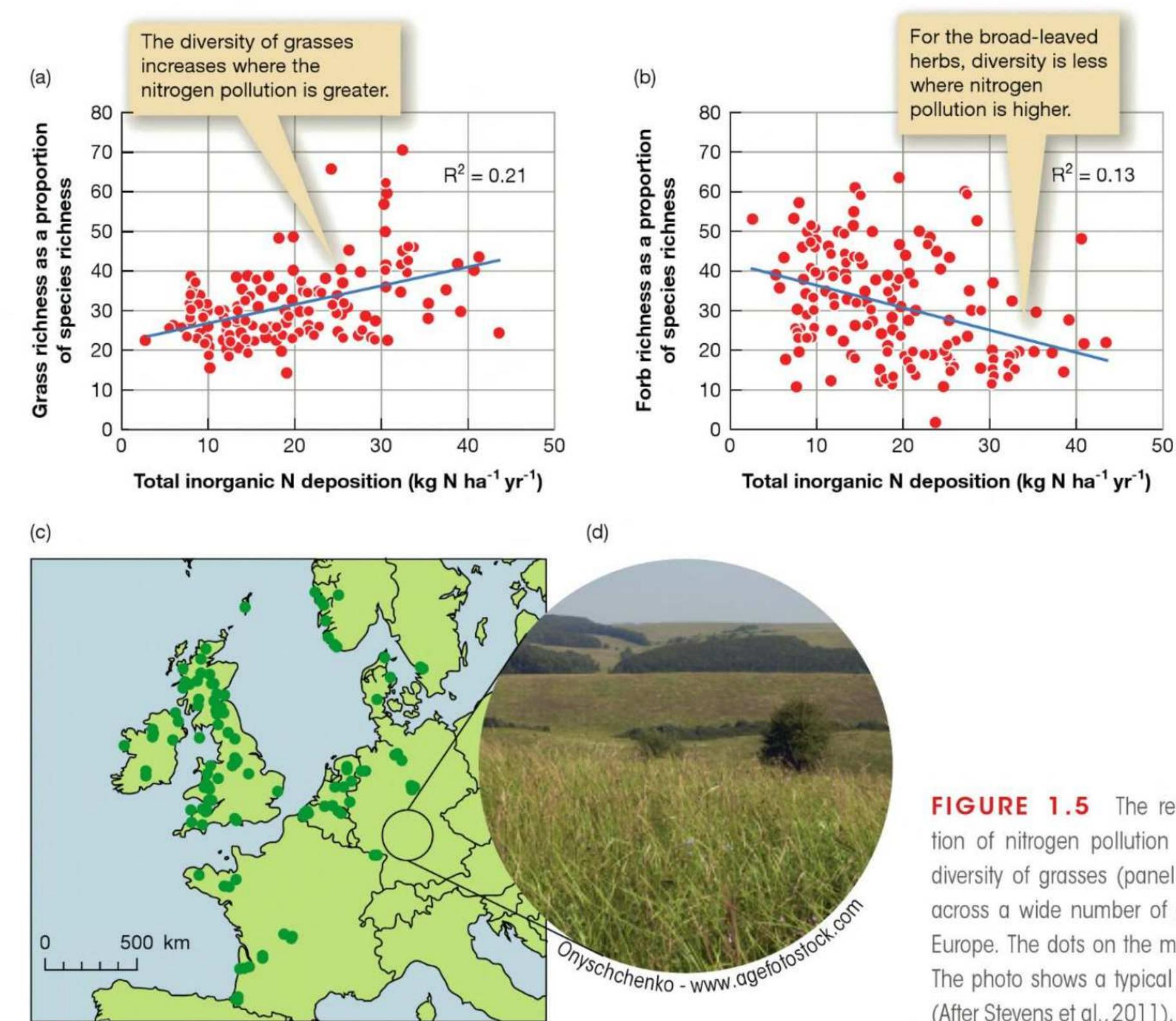
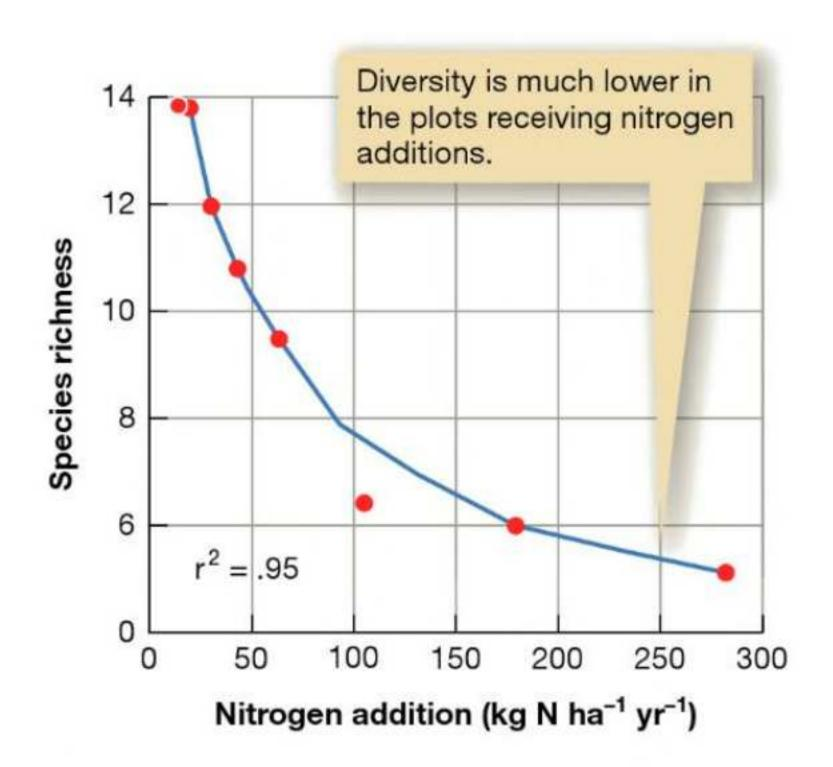


FIGURE 1.5 The relationship between deposition of nitrogen pollution from the atmosphere and diversity of grasses (panel "a") and forbs (panel "b") across a wide number of grasslands on acid soils in Europe. The dots on the map show the sites sampled. The photo shows a typical grassland from the Ukraine (After Stevens et al., 2011).



Perhaps less obviously, ecololaboratory gists also often turn to laboratory experiments and mathematical systems or to mathematical models models designed to capture ecological processes. These have played a crucial role in the development of ecology, and they are certain to continue to do so. Field experiments are almost inevitably costly and difficult to carry out. Moreover, even if time and expense were not issues, natural field systems may simply be too complex to allow us to tease apart the consequences of the many different processes that may be going on. Are the intestinal worms actually capable of having an effect on reproduction or mortality of individual grouse? How do light and nitrogen interact to regulate the growth rate of the various species in a grassland ecosystem? Controlled laboratory experiments are often the best way to provide answers to specific questions that are key parts of an overall explanation of the complex situation in the field.

FIGURE 1.6 Experimental addition of nitrogen to a grassland in Minnesota reduces species diversity. Reprinted from Huston (1997), based on data in Tilman (1996).

preliminary support for this hypothesis: when artificial light was supplied to the shaded plants of the understory in nitrogen fertilized plots, biodiversity was maintained despite the higher nitrogen (Hautier et al., 2009).

Of course, the complexity of natural ecological communities may simply make it inappropriate for an

ecologist to dive straight into them in search of understanding. We may wish to explain the structure and

simple laboratory systems . . .

dynamics of a particular community of 20 animal and plant species comprising various competitors, predators, parasites, and so on (relatively speaking, a community of remarkable simplicity). But we have little hope of doing so unless we already have some basic understanding of even simpler communities of just one predator and one prey species, or two competitors, or (especially ambitious) two competitors that also share a common predator. For this, it is usually most appropriate to construct, for our own convenience, simple laboratory systems that can act as benchmarks or jumping-off points in our search for understanding.

level of confidence to our conclusions. Ecology, like all science, is a search not for statements that have been 'proved to be true' but for conclusions in which we can be confident.

What distinguishes science what makes science rigorous - is that it is based not simply on assertions, but rather on conclusions resulting from investigations that

ecology: a search for conclusions in which we can be confident

test specific hypotheses, and to which we can attach a level of confidence, measured on an agreed-upon scale.

Statistical analyses are carried out after data have been collected, and they help us to interpret

those data. Really good science, though, requires forethought. Ecologists, like all scientists, must know what they are doing, and why they are doing it, while they are doing it. Ecologists must plan, so as to be confident that they will collect the right kind of data, and a sufficient amount of data, to address the question they hope to answer. As discussed in Box 1.2, more data are required to obtain statistically significant results when the relationship being tested is a weak one, or when the relationship is confounded by other factors, as is likely the case for the relationship between nitrogen deposition and diversity illustrated in Figure 1.5. Many ecological field experireplication in ments rely on a large number of experiments replicates for each treatment, and this increases the likelihood of obtaining statistically significant results. For example, ecologists experimentally testing the effect of nitrogen deposition on plant diversity in grasslands might have 8 different levels of nitrogen inputs, with 10 different plots for each treatment (a total of 80 plots). However, replication can be expensive and time consuming, particularly if the ecologists include in the responses they monitor processes that are difficult to measure. Determining the biomass of the plants at the end of the experiment is relatively simple (cutting, drying, and weighing); characterizing the diversity of the community is more difficult, particularly if the diversity is high with many species potentially present; measuring the rate at which each species is assimilating nitrogen is far, far more difficult and time consuming. Most experimentalists feel a constant tug between having a large number of replicates and keeping their experiments doable. As noted by David Schindler replication in (1998), experiments can often whole-ecosystem involve a trade-off between realism experiments and replication. Smaller scale experiments - such as small plots of grassland, or

ecologists must think ahead

What is more, you have only to ask anyone who has tried to rear caterpillar eggs, or take a cohort of

... and mathematical models

shrub cuttings through to maturity, to discover that even the simplest ecological communities may not be easy to maintain or keep free of unwanted pathogens, predators, or competitors. Nor is it necessarily possible to construct precisely the particular, simple, artificial community that interests you; nor to subject it to precisely the conditions or the perturbation of interest. In many cases, therefore, there is much to be gained from the analysis of mathematical models of ecological communities: constructed and manipulated according to the ecologist's design.

On the other hand, although a major aim of science is to simplify, and thereby make it easier to understand the complexity of the real world, ultimately it is the real world that we are interested in. The worth of models and simple laboratory experiments must always be judged in terms of the light they throw on the working of more natural systems. They are a means to an end-never an end in themselves. Like all scien-

tists, ecologists need to 'seek simplicity, but distrust it' (Whitehead, 1953).

Statistics and scientific rigor

For a scientist to take offense at some popular phrase or saying is to invite accusations of a lack of a sense of humor. But it is difficult to remain calm in the face of phrases such as 'There are lies, damn lies and statistics' or 'You can prove anything with statistics.' Statistics are regularly misused, but more often in the public media and by those who may seek to manipulate popular opinion, and rarely if ever in the scientific literature. You should not mistrust statistics. Rather, you should understand their strengths and limitations. An essential point: you cannot *prove* anything with statistics. Rather, statistical analysis allows us to attach a

1.2 Quantitative Aspects

Interpreting probabilities

Ecologists need to know, as do any scientists dealing with sets of data, what conclusions can be drawn from those data. Imagine we are interested in determining whether high abundances of a pest insect in summer are associated with high temperatures the previous spring, and imagine we have data on summer insect abundances and mean spring temperatures for each of a number of years. How do we use statistical analysis to conclude, with a stated degree of confidence, either than there is or is not a relationship between the spring temperature and summer insect numbers?

Null hypotheses and P-values

To carry out a statistical test we first need a null hypothesis, which simply means in this case that there is no

association; that is, no association between insect abundance and temperature. The statistical test (stated simply) then generates a probability (a *P*-value) of getting a data set like ours if the null hypothesis is correct.

Suppose the data were like those in Figure 1.7a. The probability generated by a statistical test of association on these data is P = 0.5 (equivalently 50%). This means that, if the null hypothesis really was correct (no association), then 50% of studies like ours should generate just such a data set, or one even further from the null hypothesis. We therefore could have no confidence in any claim that there was an association.

Suppose, however, that the data were like those in Figure 1.7b, where the *P*-value is 0.001 (0.1%). This would mean that such a data set (or one even further from the null hypothesis) could be expected in only 0.1% of similar studies if there was really no association. In other words, either something very improbable has occurred, or there *was* an association between insect abundance and spring temperature. Thus, since we do not expect highly improbable events to occur, we can have a high degree of confidence in the claim that there *was* an association between abundance and temperature.

Significance testing

Both 50% and 0.01%, though, make things easy for us. Where, between the two, do we draw the line? There is no absolute answer to this, but scientists and statisticians have established a convention in *significance testing*, which says that if *P* is less than 0.05 (5%), written P < 0.05 (e.g., Figure 1.7d), then results are described as 'statistically significant' and confidence can be placed in the effect being examined; whereas if P > 0.05, then there is no statistical foundation for claiming the effect exists (e.g., Figure 1.7c). A further elaboration of the convention often describes results with P < 0.01 as 'highly significant.'

`Insignificant' results?

Some effects are naturally strong (there is a powerful association between people's weight and their height) and others are weak (the association between people's weight and their risk of heart disease is real but weak, since weight is only one of many important factors). More data are needed to establish support for a weak effect than for a strong one. Hence a *P*-value of greater than 0.05 (lack of statistical significance) may mean one of two things in an ecological study:

- 1 There really is no effect of ecological importance.
- 2 The data are simply not good enough, or there are not enough of them, to support the effect even though it exists, possibly because the effect itself is real but weak.

Throughout this book, then, studies of a wide range of types are described, and their results often have *P*-values attached to them. Remember that statements like P < 0.05 and P < 0.01 mean that these are studies where: (i) sufficient data have been collected to establish a conclusion in which we can be confident; (ii) that confidence has been established by agreed means (statistical testing); and (iii) confidence is being measured on an agreed and interpretable scale.

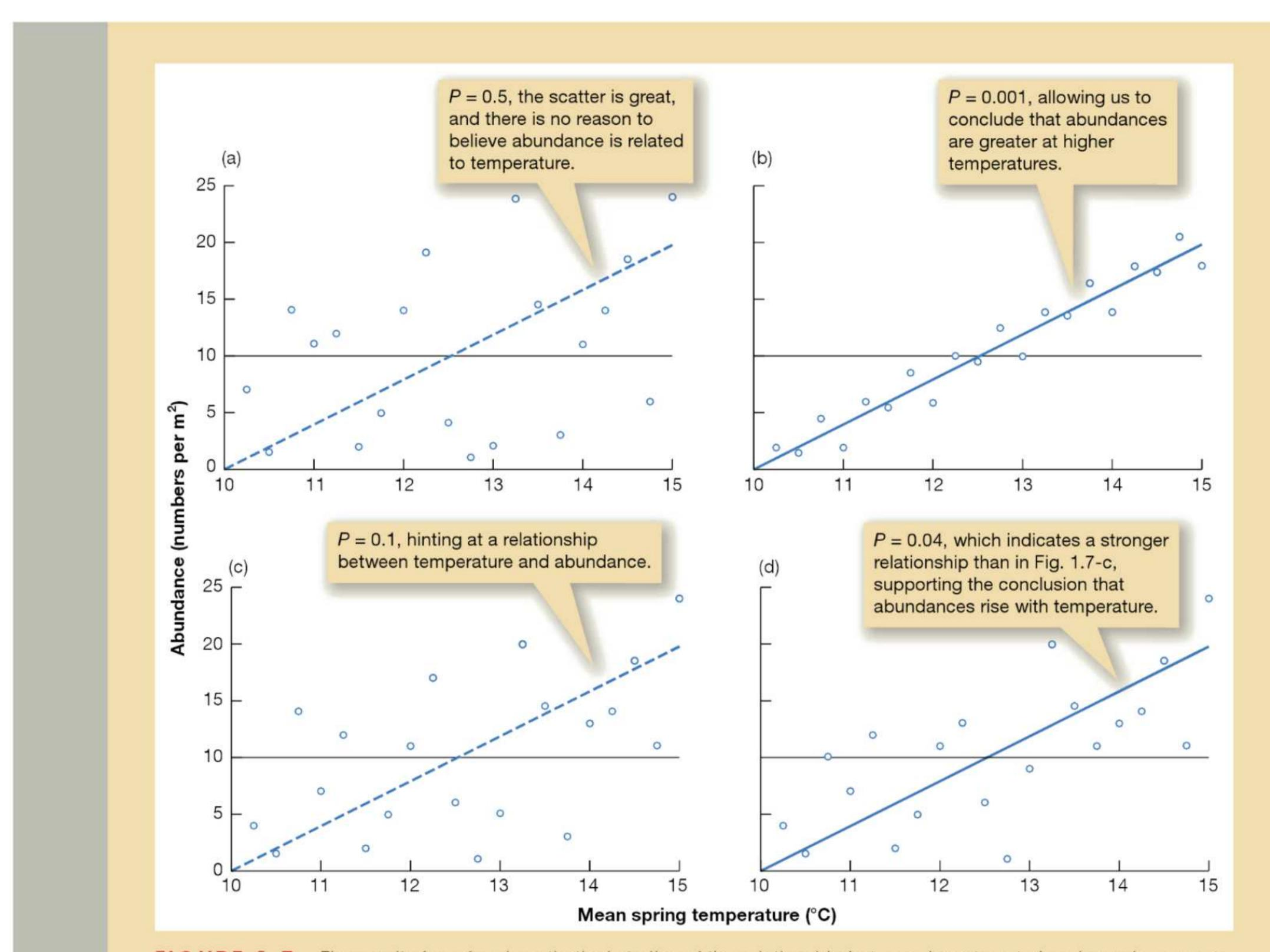


FIGURE 1.7 The results from four hypothetical studies of the relationship between insect pest abundance in summer and mean temperature the previous spring. In each case, the points are the data actually collected. Horizontal lines represent the *null hypothesis* – that there is no association between abundance and temperature, and thus the best estimate of expected insect abundance, irrespective of spring temperature, is the mean insect abundance overall. The second line is the *line of best fit* to the data, which in each case offers some suggestion that abundance rises as temperature rises. However, whether we can be confident in concluding that abundance does rise with temperature depends, as explained in the text, on statistical tests applied to the data sets. (a) The suggestion of a relationship is weak (P = 0.5). There are no good grounds for concluding that the true relationship differs from that supposed by the null hypothesis and no grounds for concluding that abundance is related to temperature. (b) The relationship is strong (P = 0.001) and we can be confident in concluding that abundance increases with temperature. (c) The results are suggestive (P = 0.1) but it would not be safe to conclude from them that abundance rises

with temperature. (d) The results are not vastly different from those in (c) but are powerful enough (P = 0.04, i.e., P < 0.05) for the conclusion that abundance rises with temperature to be considered safe.

Standard errors and confidence intervals

Another way in which our confidence in results is assessed is through reference to 'standard errors,' which statistical tests often allow to be attached either to mean values calculated from a set of observations or to slopes of lines like those in Figure 1.7. These mean values and slopes can only ever be estimates of the 'true' mean value or slope, because they are calculated from data that are only a sample of all the imaginable items of data that could be collected. The standard error, then, sets a band around the estimated value within which the true value can be expected to lie, with a given, stated probability. In particular, there is a 95% probability that the true mean lies within roughly two standard errors (2 SE) of the estimated mean; we call this the *95% confidence interval*.

Large standard errors (little confidence in the estimated value) can arise when data are, for whatever reason, highly variable; but they may also be due to only a small data set having been collected. Standard errors are smaller, and confidence in estimates greater, *both* when data are more consistent (less variable) *and* when there are more data.